

# Foreign Direct Investment Strengthens ARIZONA'S ECONOMY

**HIGH QUALITY JOBS** 

**140,600** workers in Arizona are employed as a result of international investment.

#### **MANUFACTURING**

**29,100** workers in Arizona - **21 percent** of all FDI jobs in the state - are in the manufacturing sector.

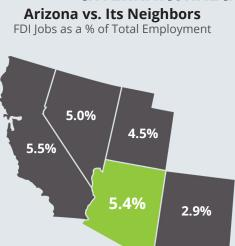
#### **GLOBALLY** CONNECTED

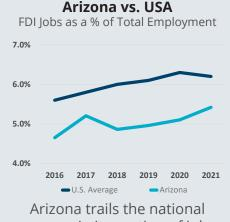
Among all international employers, those from the United Kingdom, Canada, and **France** support the largest number of jobs in Arizona.

#### MANY **EMPLOYERS**

Nearly **930 international employers** have operations in Arizona.

#### ERNATIONAL INVESTMENT CONTRIBUTES TO ARIZONA'S ECONOMY





average in its portion of jobs supported by international investment.

From 2016 to 2021, Arizona's FDI employment...



while the state's overall private-sector employment



#### DISGOVER THE FULL LIST OF GBA MEMBERS

Nearly 200 international companies comprise GBA's membership, representing a slice of the U.S. economy that provides eight million high-quality jobs that pay an average of seven percent higher compensation than the economy-wide average. Our members are some of the largest international employers in the country. Browse through our membership list using the QR code.





### Foreign Direct Investment Strengthens

## AMERICA'S ECONOMY

#### **MANUFACTURING**

International companies support **2.9 million** manufacturing jobs, accounting for **22%** of total U.S. manufacturing employment.

#### INNOVATION

International companies spend more than **\$80 billion** on U.S. R&D activities, or **12%** of all R&D performed by U.S. companies.

#### **EXPORTS**

U.S. workers of international companies produce **22%** of U.S. exports, shipping **\$469 billion** in goods to customers around the world.

#### **SUPPLY CHAINS**

For every U.S. job at an international company, **three more** are supported in the U.S. economy.

#### TAX

International companies pay **19%** of all federal corporate income taxes.

#### **Record Number of FDI Jobs**

8.4 MILLION

Nationally, 8.4 million U.S. workers are employed by international companies.

#### **Good-Paying Jobs**

\$89,296

Across the nation, U.S. workers at international companies earn 7 percent higher compensation than the economywide average - making \$89,296 annually.

#### **Current Employers Drive Growth**

66%

Last year, FDI in the U.S. was driven largely - 66 percent - by reinvesting earnings from current employers, above the historic trend.

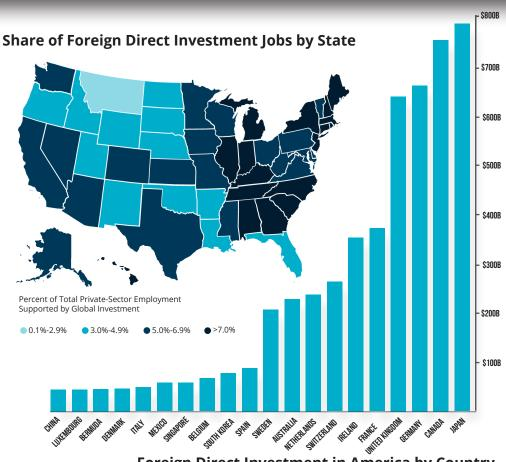
From 2017 to 2022, America's FDI employment...

1

9%

while the country's overall private-sector employment





Foreign Direct Investment in America by Country

Figures based on the Bureau of Economic Analysis (BEA), Survey of Current Business, U.S. International Transactions, released July 2024; Activities of U.S. Affiliates of Foreign Multinational Enterprises in 2022, released November 2024.