

Foreign Direct Investment Strengthens PENNSYLVANIA'S ECONOMY

HIGH QUALITY JOBS **333,500** workers in Pennsylvania are employed as a result of international investment.

MANUFACTURING

114,400 workers in Pennsylvania - **34 percent** of all FDI jobs in the state - are in the **manufacturing sector**.

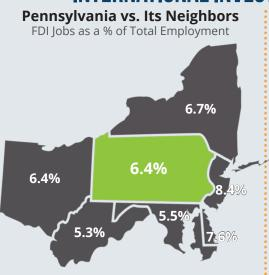
GLOBALLY CONNECTED

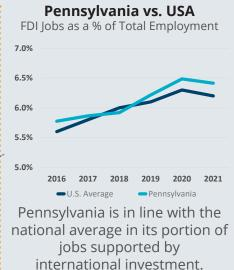
Among all international employers, those from the **United Kingdom**, the **Netherlands** and **Germany** support the largest number of jobs in Pennsylvania.

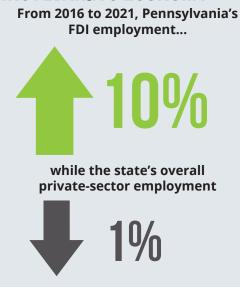
MANY EMPLOYERS

Nearly **1,220 international employers** have operations in Pennsylvania.

INTERNATIONAL INVESTMENT CONTRIBUTES TO PENNSYLVANIA'S ECONOMY







DISCOVER THE FULL LIST OF GBA MEMBERS

Nearly 200 international companies comprise GBA's membership, representing a slice of the U.S. economy that provides eight million high-quality jobs that pay an average of seven percent higher compensation than the economy-wide average. Our members are some of the largest international employers in the country. Browse through our membership list using the QR code.





Foreign Direct Investment Strengthens

AMERICA'S ECONOMY

MANUFACTURING

International companies support **2.9 million** manufacturing jobs, accounting for **22%** of total U.S. manufacturing employment.

INNOVATION

International companies spend more than **\$80 billion** on U.S. R&D activities, or **12%** of all R&D performed by U.S. companies.

EXPORTS

U.S. workers of international companies produce **22%** of U.S. exports, shipping **\$469 billion** in goods to customers around the world.

SUPPLY CHAINS

For every U.S. job at an international company, **three more** are supported in the U.S. economy.

TAX

International companies pay **19%** of all federal corporate income taxes.

Record Number of FDI Jobs

8.4 MILLION

Nationally, 8.4 million U.S. workers are employed by international companies.

Good-Paying Jobs

\$89,296

Across the nation, U.S. workers at international companies earn 7 percent higher compensation than the economywide average - making \$89,296 annually.

Current Employers Drive Growth

66%

Last year, FDI in the U.S. was driven largely - 66 percent - by reinvesting earnings from current employers, above the historic trend.

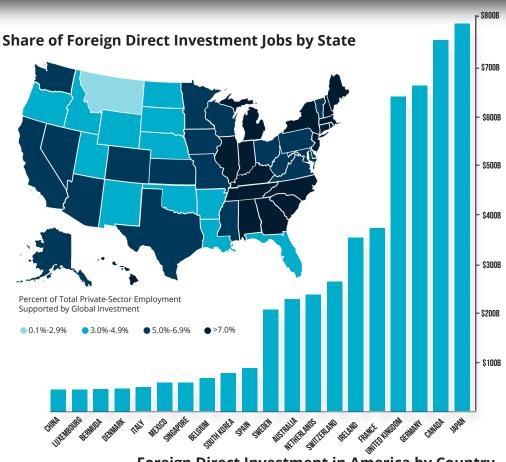
From 2017 to 2022, America's FDI employment...

1

9%

while the country's overall private-sector employment





Foreign Direct Investment in America by Country

Figures based on the Bureau of Economic Analysis (BEA), Survey of Current Business, U.S. International Transactions, released July 2024; Activities of U.S. Affiliates of Foreign Multinational Enterprises in 2022, released November 2024.